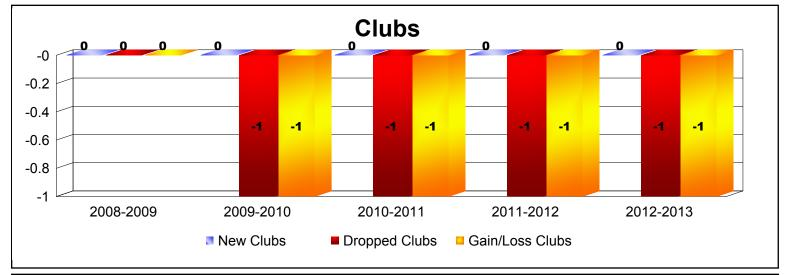
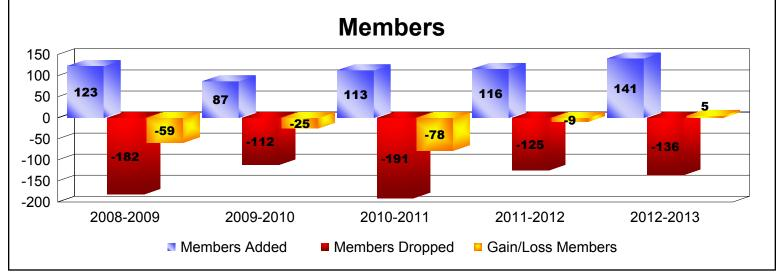
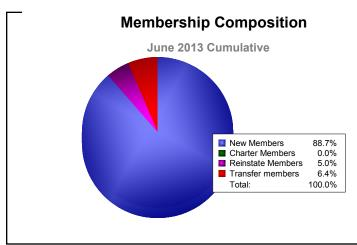
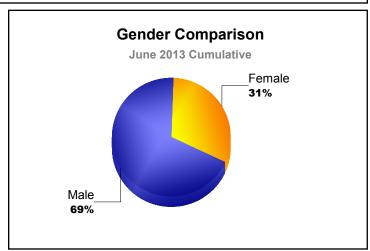
District 6 W As of June 2013 Cumulative

Year	New Clubs	Dropped Clubs	Gain/ Loss Clubs	New Members	Charter Members	Reinstate Members	Transfer Members	Total Member Added	Total Members Dropped	Gain/ Loss Members
2008-2009	0	0	0	114	0	7	2	123	-182	-59
2009-2010	0	-1	-1	82	0	4	1	87	-112	-25
2010-2011	0	-1	-1	101	0	3	9	113	-191	-78
2011-2012	0	-1	-1	102	0	7	7	116	-125	-9
2012-2013	0	-1	-1	125	0	7	9	141	-136	5
Average	0	-1	-1	105	0	6	6	116	-149	-33









MBR0065 Page 1 of 1 9/12/2013 11:21:17AM